


Quickstart Reference

Get started in 4 steps

STEP 1: Load a Wav/Aiff File

STEP 2: Set/draw delay durations

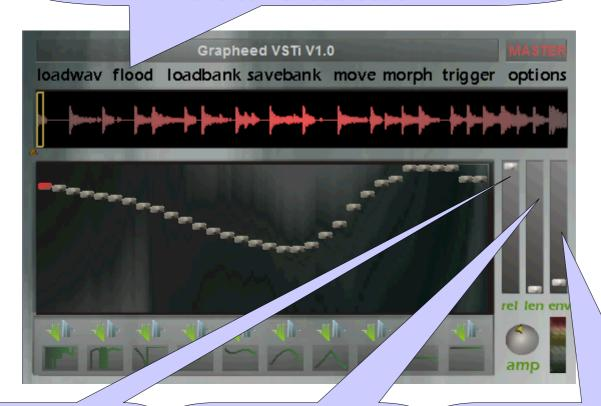


STEP 3: Trigger note by mouse click or MIDI

STEP 4:Switch this to get individual settings for each MIDI note

Additional basic settings

Fills the buffer with pitched versions of the current selection



Release

Length of grain

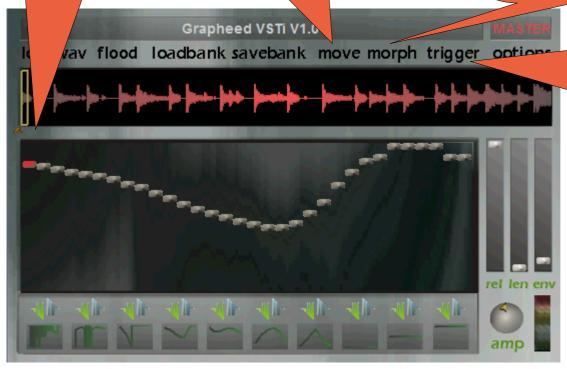
Envelope of grain

advanced operating modes

start position (if 'trigger' is activated)

Move forward while playback

Morph to following position (monophonic)



Playback from start position

Grapheed VSTi VI.O

minimalism additive

released at



vote here:

http://www.kvraudio.com/developer_challenge_2007.php

code & gfx © 2007 by sebastian roos

fftreal library by laurent de soras vst plugin technology by steinberg

www.lidsquid.de